





Advance Mobile Repairing Course


- 1. Smartphones Android or Windows i-Phone Technologies
- 2. Wi-Fi, Bluetooth, Infrared Technologies
- 3. Unlocking code for Smartphones Android Phone or Windows i-Phone CDMA Phone
- 4. GSM & CDMA Structure & Generation of Mobile Phone
- 5. Smartphones Android or Windows i-Phone Assembly & Disassembly
- 6. Identification of Different Electronic Components Testing on a Circuit board
- 7.Chip Level Soldering & De-soldering on a PCB Motherboard
- 8. Identification of ICs
- 09. Identification of Different ICs
- 10. Source and Destination
- 11. Mobile source destination code







- 12. Mobile Circuit Board Trace Smartphones Android Phone or Windows i-Phone
- 13. Mobile Circuit Board Trace without Circuit Diagram
- 14. Circuit Diagram Reading
- 15. Section of Mobile Phone Repair
- 16. 2G 3G 4G Technology
- 17. Distinction Between I-Phone 3g & 3gs and I-Phone 4 & 4s
- 18. Advanced mobile phones H/W Trouble Shooting with Circuit Chart.
- 19. Depict About Mobile Operating System of I-Phone, Blackberry, Samsung Android Phone.
- 20. Chinese Mobile phone Repair
- 21. Android Technology
- 22. Windows phone Technology
- 23. Faults In Mobile Phones



- 24. Dead set condition
- 25. No charging
- 26. Auto charging
- 27. No signal
- 28. Voice problem
- 29. Vibrator problem
- 30. Ringer problem
- 31. Auto turn off
- 32. Hanging problem
- 33. Insert sim (no sim card inserted shows on the screen)
- 34. keypad problem
- 35. Software problems
- 36. Hanging problem
- 37. No signal
- 38. Dead set
- 39. Display







- 40. Call Divert
- 41. Test mode
- 42. Not charging
- 43. Setting problem
- 44. Contact service (contact retailer, contact service provider)
- 45. FRP unlock
- 46. Sim lock
- 47. Security code
- 48. Country lock
- 49. Practically handset Repairing
- 50. Latest Mobile Repairing
- 51. Flashing and Formating
- 52. I-PHONE Restoring
- 53. Android Phone Pattern Lock
- 54. Android Phone Routing
- 55. Blackberry Unlocking



- 56. Blackberry Flashing
- 57. Blackberry Wi-Fi Connectivity Settings
- 58. Online Software Repairing
- 59. Galaxy Phone Repair
- 60. Samsung Flashing, Hard Reset
- 61. I-Phone Factory Unlocking Overview
- 62. I-Phone, android Apps Installation
- 63. Touchpad Fault Finding and Repairing/Replacing
- 64. Smart phone Motherboard Block Diagram
- 65. Smart phone Motherboard Tracing in Circuit
- 66. Smart phone Motherboard Fault Finding through Advanced Auto Testing Tools
- 67. Mobile Phone Upgrading , Jail Break, country Unlock
- 68. All Type Of Unlocking User Lock, SIM/Country Lock
- 69. Online Unlocking IMEI Repairing
- 70. SPECIAL CHINESE MOBILE REPAIRING TRAINING
- 71. Flashing, Formatting, File Back-up, User Unlocking etc.



- 72. HTC Repairing
- 73. Repairing Touch screen phone
- 74. Touch screen phone Technology Repair
- 75. Special Tips & Tricks For Software Repairing Service Centre Training
- 76. GSM Mobile Phone Troubleshooting
- 77. Chinese Mobile phone Troubleshooting
- 78. CDMA Mobile phone Troubleshooting
- 79. Practically Handset Repairing
- 80. Tips for service centre
- 81. All IN ONE IC Level Programming
- 82. All Mobile LCD, GLASS REPAIRING, OCA, EDGE TRAINING
- 83. EMMC Boot Repairing and Programming
- 84. eMMC Programming with UFI Box and J-TAG Box
- 85. eMMC Repartition eMMC Change without CPU New Model ISP Pinout Supply Testing Dump File Read and Write
- 86. Advance IC Level Live Practical Training








Special Training of UFI and J-Tag Plus Box

- * eMMC, eMCP, UFS, Double Decker ALL IC Work
- * OCA, BGA, Microscope, DCO Machine, CPU IC Chip Level Training
 - China All new phone unlocking (Oppo/Vivo/Mi) Via ISP with UFI and J-Tag box & how to Remove FRP lock with Latest Trick & How to Remove pattern/pin lock/Finger lock/face lock without Data loss.

EXPERT INSTITUTE App Download from











Advance Mobile Repairing Course


- Get 100% Practical & Live Training
- Job Placement Assistance
- Business Support
- Hostel Facility Available
- 600+ Online Training Videos
- Earn Upto 1 Lac Per Month
- 17+ Year Experience
- 108470+ Success Stories
- Get Job Ready in 12 weeks
- 15+ Years Experience Faculties
- Lifetime Technical Support









Become EXPERT in Mobile Repairing






















New Batches Start in 2 Days

SBI Bank

Account Name: EXPERT INSTITUTE OF ADVANCE TECHNOLOGIES PVT LTD

Account No : 32883665940 IFSC Code : SBIN0001714

Bank Branch: H-6A, VIJAY NAGAR, New DELHI

Book Now

Book Through QR Code











VISIT OR CALL US FOR FREE DEMO CLASS - We provide fully practical based classes in our Institute.

Call for Free Demo 9718888700



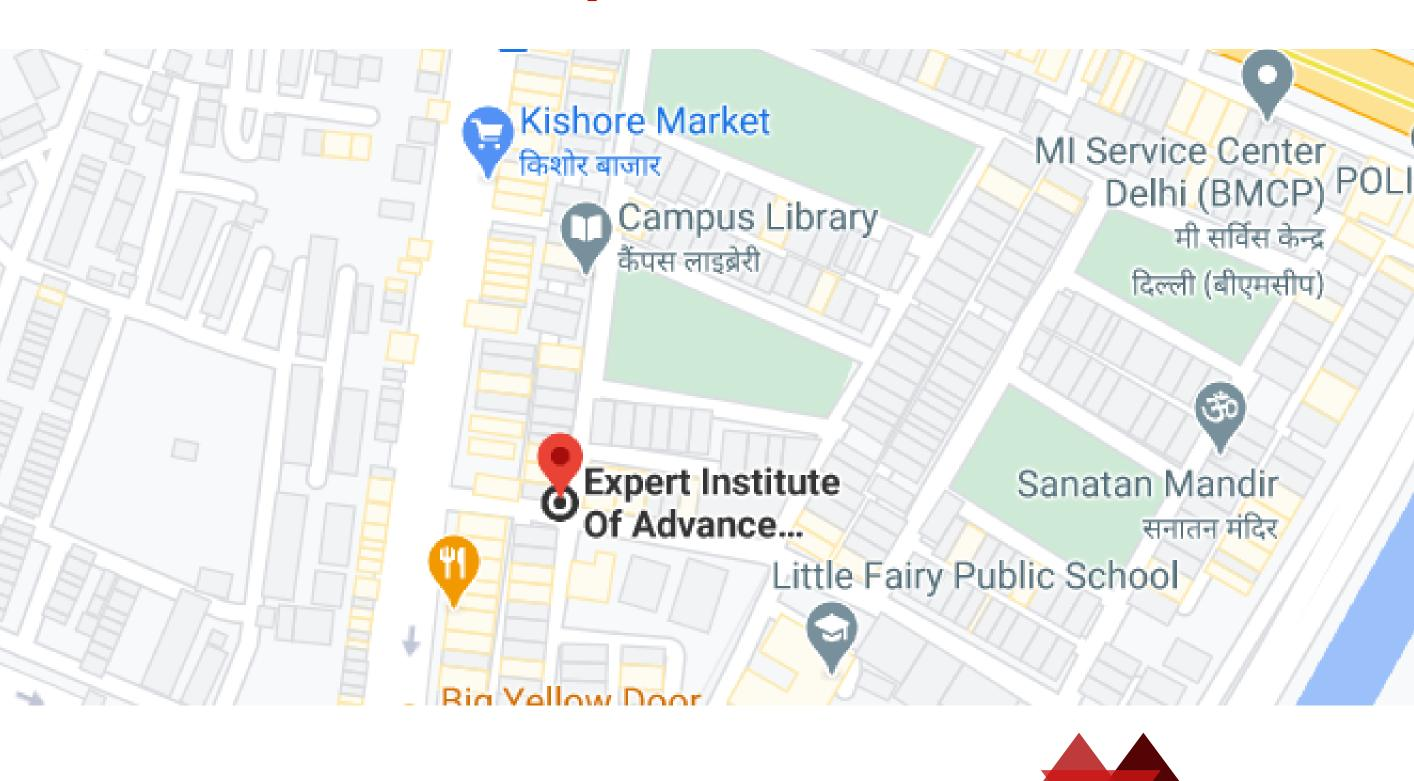


Head Office:


2453, Hudson Lane, Top Floor Kingsway Camp, Near G.T.B Nagar Metro Station Gate No 4, New Delhi - 110009

Visit: <u>expertinstitute.in</u>

Click Here, For Live Location









Watch Latest Videos on Youtube











CERTIFICATE OF REGISTRATION

This is to Certify that Quality Management System of

EXPERT INSTITUTE OF ADVANCE TECHNOLOGIES PVT. LTD.

Address: 2453, Hudson Line, Kingsway Camp, Delhi-110009, India

has been assessed and found to Comply with requirements of

ISO 9001:2015

QUALITY MANAGEMENT SYSTEM

For the following activities:-

Institute of Digital Marketing, Laptop, Mobile, Tablet PC, Projector Printer, CCTV Camera, LED Smart TV Repairing Center."

Certificate Number: QMS-20-03-76

Original Certification Date : 16/03/2020

1st Surveillance Due on : 15/03/2021

2nd Surveillance Due on : 15/03/2022

Certificate Expiration Date : 15/03/2023



Authorised Signatory

Deutsche Accreditation Board
Otto-Hahn-Ring 6, Muenchen, Germany

Website: www.dabaccreditation.com

The validity of this certificate is contingent upon the condition that the client has understood & shall abide by contract agreement, certification agreement for certification services and logo rules as given on our website www.dabaccreditation.com. The client is requested to check the above certificate details at our above mentioned website and also on www.markglobal.org under the heading of Register & Sub heading of certified organization by entering their certificate number and inform us in case of any discrepancy at our above email id